Non Technical Visual Quality Assessment - Changing Accomodation

Site ID Changing Accom Name	WTC1	Assessment undertaken by: Date of Assessment:	R Edwards 01-May-13
Site Name:	Burwell Recreation Ground		
Capacity of changi	ng rooms; 2	(Number of teams that can change at any one tim	ie in the facility)

Assessment Criteria (please rank each of the following aspects for each pitch with an 'X' in the coloured box to the right of the chosen answer)

Element					Rati	ing				Guidance notes	Comments	Score	As %
About the Changing Accomodatio	n												
Overall Quality	Excellent		Good		Average	X	Poor	No changing		Perceived quality of changing accommodationDoes it look well maintained, clean, safe etc		6	15%
Evidence of vandalism	None	Х	Ye	s - som	e		Yes	s - lots		Damage to pavillion, graffiti, broken glass etc		5	12%
Showers	Yes - Good		Yes - OK			Yes -	-poor <mark>X</mark>	No		Are there showers facilities, what is their quality (if known)		1	2%
Toilets	Yes - Good	1	Yes - OK		Х	Yes -	-poor	No		Are there toilets - what is their condition (if known)		3	7%
Parking		Good				OK	X	Poor		Is there enough for circa 20 cars, bays marked out etc		2	5%
Links to public transort		Good				ОК		Poor/non	Χ	Is the site close to public transport links, proximity to bus stop, train station, hubs.		0	0%
Security		Good				OK		Poor	Х	breakins (may get info from User Surveys)		0	0%
Segregated changing		Ye	S				No		Х	be used by both male and female teams at same time		0	0%
	-											17	41%
Scoring: 17	out of	41						Key:		over 90% Excell 60%-89% Gc			
										40%-59% Avera	ge		
Tatal	0	-			07					30%-39% Pe	oor		
Total	Scor	e		41	%					Less than 30% Very Po	oor		

.....

Pitch Number ID:	Date 01-May-13		Burwell Recreation Ground		
Site ID: WTC1	F	Pitch Type;	Grass - Football		
Background information:	Number of games played on pitch each season			80	
	Number of games cancelled due to unfitness of pitch % of games cancelled per season	(excluding frozen pitches)		15 19%	

Assessment Criteria (please rank each of the following aspects for each pitch with an 'X' in the coloured box to the right of the chosen answer)

Element						Ra	ting				Guidance notes	Comments
About the winter pitch/cricket field	•											
Grass cover - entire pitch / cricket field	>94%		85-94%		70-84%	Χ	60-69%		<60%		Where, 90%+ grass cover should be given 'Excellent'; less than 60% should be considered 'very poor'	
Length of grass	Excellent		Good	Χ		Poor			Very Poor		The ideal length of grass will vary between sports	
Size of pitch / cricket field	Yes	- fully		Χ	No- but ad	equate	•		No - not adequate		Does it meet the NGB standard? See pitch sizes tab for dimensions	
Adequate safety margins	Yes	- fully		Χ	No- but ad	equate	•		No - not adequate		Does it meet the NGB standard? See pitch sizes tab for dimensions	
Slope of pitch / cricket outfield (gradient and cross fall)	Flat		Slight		Gentle	Χ	Moderate		Severe		Cricket wickets should be flat.	
Evenness of pitch / cricket field	Excellent		Good	Χ		Poor			Very Poor		Where field is comletely level = 'Excellent'	
Problem Areas: Evidence of Dog fouling	N	one		Χ	Ye	es - sor	me		Yes - lots		If no evidence, assume none. May wish to refer to user survey	
Problem Areas: Evidence of Glass/ stones/ litter	N	one		Χ	Υe	Yes - some			Yes - lots		If no evidence, assume none. May wish to refer to user survey	
Problem Areas: Evidence of Unofficial use	N	lone			Ye	es - sor	some X		Yes - lots		eg informal, casual use, unbooked use, kids kickabout etc. If no evidence, assume none .May wish to refer to user survey	
Problem Areas: Evidence of Damage to surface	Ν	one		Χ	Ye	es - sor	me		Yes - lots		eg. golf divots, car-parking on field etc. If no evidence, assume none. May wish to refer to user survey	
Training ; Estimated number of hours per week in season	0	X	1 to 2 hrs		2	to 4 h	hrs		4+ Ti		Training which takes place on the pitch area	
Changing Accomodation												
Changing Accomodation			Yes			Χ			No		Is the pitch served by changing facilities	
About the equipment/ wicket												
Winter Sports Only- Goal Posts - quality	Exc	cellent				Good		Х	Poor		dismantled after game, or are removable goals, assume Excellent. Score only for winter pitches, if not applicable do not score.	
Cricket Only - Is the wicket protected when not used			Yes						No		is the wicket protected when not in use - can be roped off or covered. Score only for Unicket, if not applicable do not score	
Line markings - quality	Exc	cellent				Good			Poor	Χ	e.g. Have they been painted recently; are lines straight and clear etc	
Training area			Yes						No	Χ	eg nets/ goals/ grids off main body of pitch	

Scoring:	
Scoring.	

Equipment TOTAL 46

out of

out of

44

53

9

62

Pitch

Key: 90%+	An excellent pitch
64-90%	A good pitch
55-64%	An average pitch
30-54%	A below average pitch
Less than 30	A poor pitch

Total Score

74 %

Pitch Number II	D:
Site ID:	

Date

WTC2

01-May-13

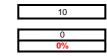
Site Name: Pitch Type;

King George V Field		
Grass - Football		

Background information:

Number of games played on pitch each season

Number of games cancelled due to unfitness of pitch (excluding frozen pitches) % of games cancelled per season



Assessment Criteria (please rank each of the following aspects for each pitch with an 'X' in the coloured box to the right of the chosen answer)

Element						Rating				Guidance notes	Comments
About the winter pitch/cricket field											Commente
Grass cover - entire pitch / cricket field	>94%		85-94%		70-84%	X 60-69%		<60%		Where, 90%+ grass cover should be given 'Excellent'; less than 60% should be considered 'very poor'	
Length of grass	Excellent		Good			Poor	Х	Very Poor		The ideal length of grass will vary between sports	
Size of pitch / cricket field	١	∕es - fu	lly	Х	No- but ade	equate		No - not adequate		Does it meet the NGB standard? See pitch sizes tab for dimensions	
Adequate safety margins	١	/es - fu	lly		No- but ade			No - not adequate		Does it meet the NGB standard? See pitch sizes tab for dimensions	
Slope of pitch / cricket outfield (gradient and cross fall)	Flat	X	Slight		Gentle	Moderate		Severe		Cricket wickets should be flat.	
Evenness of pitch / cricket field	Excellent		Good			Poor		Very Poor	Χ	Where field is comletely level = 'Excellent'	
Problem Areas: Evidence of Dog fouling		None			Yes - some		Х	Yes - lots		If no evidence, assume none. May wish to refer to user survey	
Problem Areas: Evidence of Glass/ stones/ litter		None			Ye	s - some	Χ	Yes - lots		If no evidence, assume none. May wish to refer to user survey	
Problem Areas: Evidence of Unofficial use		None			Ye	s - some		Yes - lots	х	eg informal, casual use, unbooked use, kids kickabout etc. If no evidence, assume none .May wish to refer to user survey	
Problem Areas: Evidence of Damage to surface		None		Х	Ye	s - some		Yes - lots		eg. golf divots, car-parking on field etc. If no evidence, assume none.May wish to refer to user survey	
Training; Estimated number of hours per week in season	0	Х	1 to 2 hrs		2	to 4 hrs		4+		Training which takes place on the pitch area	
Changing Accomodation											
Changing Accomodation			Yes					No	Χ	Is the pitch served by changing facilities	
About the equipment/ wicket											
Winter Sports Only- Goal Posts - quality	1	Excelle	nt		Good			Poor	X	dismantied after game, or are removable goals, assume Excellent. Score only for winter pitches if not applicable do not score.	
Cricket Only - Is the wicket protected when not used			Yes					No		is the wicket protected when not in use - can be roped on or covered. Score only for Cricker, if not applicable do not score	
Line markings - quality	1	Excelle	nt			Good		Poor	Χ	e.g. Have they been painted recently; are lines straight and clear etc	
Training area			Yes		-			No	Χ	eg nets/ goals/ grids off main body of pitch	

Scoring:

Pitch

Equipment

TOTAL

33 out of out of

33

53

62

9

Key: 90%+ 64-90% An excellent pitch A good pitch 55-64% An average pitch 30-54% A below average pitch Less than 30 A poor pitch

Total Score

53 %

8% 5 3 5% 2 3% 3 5% 3 5% 5 8% 0 0% 2 3% 2 3% 0 0% 3 5% 5 8% 0 0% 33 0 0% 0 0% 0 0% 0 0% 0 33 53%

SCORE

% of Tot

Non Technical Visual Quality Assessment - Changing Accomodation

Site ID Changing Accom Name	WTC 3	Assessment undertaken by: Date of Assessment:	R Edwards 01-May-13
Site Name:	The Leys		
Capacity of changi	ng rooms; 2	(Number of teams that can change at any one tim	e in the facility)

Assessment Criteria (please rank each of the following aspects for each pitch with an 'X' in the coloured box to the right of the chosen answer)

Element					Rati	ng				Guidance notes	Comments	Score	As %
About the Changing Accomodation	า												
Overall Quality	Excellent		Good	,	Average	e Po	oor X	No changing		Perceived quality of changing accommodationDoes it look well maintained, clean, safe etc		4	10%
Evidence of vandalism	None	Х	Ye	es - some	e		Ye	s - lots		Damage to pavillion, graffiti, broken glass etc		5	12%
Showers	Yes - Good		Yes - OK	(Yes -po	or <mark>X</mark>	No		Are there showers facilities, what is their quality (if known)		1	2%
Toilets	Yes - Good	I	Yes - OK	(Yes -po	or X	No		Are there toilets - what is their condition (if known)		1	2%
Parking		Good				ОК		Poor	Χ	Is there enough for circa 20 cars, bays marked out etc		0	0%
Links to public transort		Good				ОК		Poor/non	Χ	Is the site close to public transport links, proximity to bus stop, train station, hubs.		0	0%
Security		Good				ОК	Х	Poor		breakins (may get info from User Surveys)		2	5%
Segregated changing		Yes	3				No)	Χ	be used by both male and female teams at same time		0	0%
Scoring: 13	out of	41						Key:		over 90% Excelle 60%-89% Go 40%-59% Avera	od	13	32%
Total	Scor	е		32	%					30%-39% Po Less than 30% Very Po	por por		

Pitch Number ID: Site ID:

Background information:

Date

WTC3

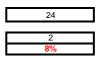
01-May-13

Number of games played on pitch each season

Pitch Type;

Site Name: The Leys Cricket pitch

Number of games cancelled due to unfitness of pitch (excluding frozen pitches) % of games cancelled per season



SCORE % of Tota

4

4

2

3

0

2

2

2

2

2

3

5

5

36 0

3 0

0

3 39 6%

6%

3%

5%

0%

3%

3%

3%

3%

3%

5%

8%

8%

0% 5%

0%

0%

63%

Assessment Criteria (please rank each of the following aspects for each pitch with an 'X' in the coloured box to the right of the chosen answer)

Element				R	ating				Guidance notes	Comments
About the winter pitch/cricket field										
Grass cover - entire pitch / cricket field	>94%	85-94%	Х	70-84%	60-69%		<60%		Where, 90%+ grass cover should be given 'Excellent'; less than 60% should be considered 'very poor'	
Length of grass	Excellent	Good		Poo	r	Χ	Very Poor		The ideal length of grass will vary between sports	
Size of pitch / cricket field	Yes	- fully	Х	No- but adequa	te		No - not adequate		Does it meet the NGB standard? See pitch sizes tab for dimensions	
Adequate safety margins	Yes	- fully		No- but adequa			No - not adequate	Χ	Does it meet the NGB standard? See pitch sizes tab for dimensions	
Slope of pitch / cricket outfield (gradient and cross fall)	Flat	Slight		Gentle	Moderate	Χ	Severe		Cricket wickets should be flat.	
Evenness of pitch / cricket field	Excellent	Good		Poo	r	X	Very Poor		Where field is comletely level = 'Excellent'	
Problem Areas: Evidence of Dog fouling	N	one		Yes - some		X	Yes - lots		If no evidence, assume none. May wish to refer to user survey	
Problem Areas: Evidence of Glass/ stones/ litter	N	one		Yes - some		Х	Yes - lots		If no evidence, assume none. May wish to refer to user survey	
Problem Areas: Evidence of Unofficial use	N	one		Yes - s	ome	х	Yes - lots		eg informal, casual use, unbooked use, kids kickabout etc. If no evidence, assume none .May wish to refer to user survey	
Problem Areas: Evidence of Damage to surface	N	one	Х	Yes - s	ome		Yes - lots		eg. golf divots, car-parking on field etc. If no evidence, assume none.May wish to refer to user survey	
Training; Estimated number of hours per week in season	0	X 1 to 2 hrs		2 to 4	hrs		4+		Training which takes place on the pitch area	
Changing Accomodation										
Changing Accomodation		Yes		X			No		Is the pitch served by changing facilities	
About the equipment/ wicket										
Winter Sports Only- Goal Posts - quality	Exc	ellent		Goo	d		Poor		dismantled after game, or are removable goals, assume Excellent. Score only for winter pitches, if not applicable do not score.	
Cricket Only - Is the wicket protected when not used		Yes		X	X		No		its the wicket protected when not in use - can be roped on or covered. Score only for Cricket, if not applicable do not score	
Line markings - quality	Exc	ellent		Goo	Good		Poor		e.g. Have they been painted recently; are lines straight and clear etc	
Training area		Yes					No	Χ	eg nets/ goals/ grids off main body of pitch	

Scoring:

Pitch

Equipment

TOTAL

36 out of out of

39

53

62

9

Key: 90%+ An excellent pitch 64-90% A good pitch 55-64% An average pitch 30-54% A below average pitch Less than 30 A poor pitch

Total Score

63 %

Pitch Number ID: Site ID:

Background information:

Date

WTC3

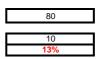
01-May-13

Number of games played on pitch each season

Pitch Type;

Site Name: The Leys Football pitch

Number of games cancelled due to unfitness of pitch (excluding frozen pitches) % of games cancelled per season



Assessment Criteria (please rank each of the following aspects for each pitch with an 'X' in the coloured box to the right of the chosen answer)

Element				Rating				Rating Guidance notes										
About the winter pitch/cricket field																		
Grass cover - entire pitch / cricket field	>94%	85-94%		70-84% X 60-69%		<60%		Where, 90%+ grass cover should be given 'Excellent'; less than 60% should be considered 'very poor'										
Length of grass	Excellent	Good		Poor	Χ	Very Poor		The ideal length of grass will vary between sports										
Size of pitch / cricket field	Yes -	- fully	X	No- but adequate		No - not adequate		Does it meet the NGB standard? See pitch sizes tab for dimensions										
Adequate safety margins	Yes -	- fully		No- but adequate	Χ	No - not adequate		Does it meet the NGB standard? See pitch sizes tab for dimensions										
Slope of pitch / cricket outfield (gradient and cross fall)	Flat	Slight		Gentle X Moderate		Severe		Cricket wickets should be flat.										
Evenness of pitch / cricket field	Excellent	Good		Poor	X	Very Poor		Where field is comletely level = 'Excellent'										
Problem Areas: Evidence of Dog fouling	Nor	Jne		Yes - some	X	Yes - lots		If no evidence, assume none. May wish to refer to user survey										
Problem Areas: Evidence of Glass/ stones/ litter	Nor	ne		Yes - some	X	Yes - lots		If no evidence, assume none. May wish to refer to user survey										
Problem Areas: Evidence of Unofficial use	No	None		Yes - some		Yes - lots	х	eg informal, casual use, unbooked use, kids kickabout etc. If no evidence, assume none .May wish to refer to user survey										
Problem Areas: Evidence of Damage to surface	Nor	one		Yes - some	Χ	Yes - lots		eg. golf divots, car-parking on field etc. If no evidence, assume none.May wish to refer to user survey										
Training; Estimated number of hours per week in season	0	X 1 to 2 hrs	. 🗾	2 to 4 hrs		4+		Training which takes place on the pitch area										
Changing Accomodation			1															
Changing Accomodation		Yes		X	No			Is the pitch served by changing facilities										
About the equipment/ wicket																		
Winter Sports Only- Goal Posts - quality	Excel	ellent	Good			Poor			^t None there when not u									
Cricket Only - Is the wicket protected when not used		Yes				No		applicable do not score										
Line markings - quality	Exce	Excellent		Good		Poor		e.g. Have they been painted recently; are lines straight and clear etc										
Training area	Yes					No	X	eg nets/ goals/ grids off main body of pitch										

Scoring:

Pitch

Equipment

TOTAL

34 out of out of 0

34

53

62

Key: 90%+ 9 64-90% 55-64% 30-54% Less than 30

A good pitch An average pitch A below average pitch A poor pitch

An excellent pitch

Total Score

55 %

5% 3 3 5% 2 3% 3 5% 2 3% 3 5% 2 3% 2 3% 2 3% 0 0% 2 3% 5 8% 5 8% 34 0 0% 0% 0 0 0% 0 0% 0 34 55%

SCORE % of Total

Non Technical Visual Quality Assessment - Changing Accomodation

Site ID	WTC4	Assessment undertaken by:	R Edwards
Changing Accom Name		Date of Assessment:	01-May-13
Site Name:	West Witney Sports Ground]	
Capacity of changi	ng rooms; 4	(Number of teams that can change at any one tim	ne in the facility)

Assessment Criteria (please rank each of the following aspects for each pitch with an 'X' in the coloured box to the right of the chosen answer)

Element		Rating Guidance notes										Comments	Score	As %
About the Changing Accomodation														
Overall Quality	Excellent		Good		Average	e F	Poor	X	No changing		Perceived quality of changing accommodationDoes it look well maintained, clean, safe etc		4	10%
Evidence of vandalism	None	Х	Ye	s - som	ie		Ň	Yes	- lots		Damage to pavillion, graffiti, broken glass etc		5	12%
Showers	Yes - Good	1	Yes - OK			Yes -p	oor <mark>X</mark>	(No		Are there showers facilities, what is their quality (if known)		1	2%
Toilets	Yes - Good	1	Yes - OK			Yes -p	oor 💙	x	No		Are there toilets - what is their condition (if known)		1	2%
Parking		Good				ок			Poor	Х	Is there enough for circa 20 cars, bays marked out etc		0	0%
Links to public transort		Good			ОК				Poor/non	Х	Is the site close to public transport links, proximity to bus stop, train station, hubs.		0	0%
Security		Good				OK)	X	Poor		breakins (may get info from User Surveys)	: 01	2	5%
Segregated changing		Yes	6		Х			No			be used by both male and female teams at same time		3	7%
Scoring: 16 out of 41									Key:		over 90% Excelle 60%-89% Goo 40%-59% Averaç	ud Je	16	39%
Total Score 39 %											30%-39% Po Less than 30% Very Po			

Pitch Number ID: Site ID:

Date

WTC4

01-May-13

Site Name: Pitch Type;

West Witney Sports Ground Cricket pitch

Background information:

Number of games played on pitch each season

Number of games cancelled due to unfitness of pitch (excluding frozen pitches) % of games cancelled per season

Ľ	24
L	2
	8%

SCORE % of Tota

4

4

4 3

3

4

4

3 3

2

3

0

5

42 0

3 0

0

3 45 6%

6% 6%

5%

5%

6%

6% 5%

5%

3%

5%

0%

8%

0% 5%

0%

0%

73%

Assessment Criteria (please rank each of the following aspects for each pitch with an 'X' in the coloured box to the right of the chosen answer)

Element					Rating				Guidance notes	Comments
About the winter pitch/cricket field									·	
Grass cover - entire pitch / cricket field	>94%	85-94%	X	70-84%	60-69%		<60%		Where, 90%+ grass cover should be given 'Excellent'; less than 60% should be considered 'very poor'	
Length of grass	Excellent	Good	Χ	Po	or		Very Poor		The ideal length of grass will vary between sports	
Size of pitch / cricket field	Yes -	- fully	Χ	No- but adequ	ate		No - not adequate		Does it meet the NGB standard? See pitch sizes tab for dimensions	
Adequate safety margins	Yes -	- fully	Χ	No- but adequ	ate		No - not adequate		Does it meet the NGB standard? See pitch sizes tab for dimensions	
Slope of pitch / cricket outfield (gradient and cross fall)	Flat	Slight	X	Gentle	Moderate	e	Severe		Cricket wickets should be flat.	
Evenness of pitch / cricket field	Excellent	Good	X	Po	or		Very Poor		Where field is comletely level = 'Excellent'	
Problem Areas: Evidence of Dog fouling	No	one	X	Yes -	some		Yes - lots		If no evidence, assume none. May wish to refer to user survey	
Problem Areas: Evidence of Glass/ stones/ litter	No	one	X	Yes -	Yes - some		Yes - lots		If no evidence, assume none. May wish to refer to user survey	
Problem Areas: Evidence of Unofficial use	No	one		Yes -	Yes - some		Yes - lots		eg informal, casual use, unbooked use, kids kickabout etc. If no evidence, assume none .May wish to refer to user survey	
Problem Areas: Evidence of Damage to surface	No	one	Х	Yes -	some		Yes - lots		eg. golf divots, car-parking on field etc. If no evidence, assume none.May wish to refer to user survey	
Training; Estimated number of hours per week in season	0	1 to 2 hr	s	2 to -	4 hrs		4+	Χ	Training which takes place on the pitch area	
Changing Accomodation										
Changing Accomodation		Yes)	(No		Is the pitch served by changing facilities	
About the equipment/ wicket										
Winter Sports Only- Goal Posts - quality	Excellent Good			Poor		dismantled after game, or are removable goals, assume Excellent. Score only for winter pitches, if not applicable do not score.				
Cricket Only - Is the wicket protected when not used		Yes)	X		No		is the wicket protected when not in use - can be roped on or covered. Score only for Cricket, in not applicable do not score	
Line markings - quality	Exce	ellent		Go	Good		Poor	Х	e.g. Have they been painted recently; are lines straight and clear etc	
Training area		Yes					No	X	eg nets/ goals/ grids off main body of pitch	

Scoring:

Pitch

Equipment

TOTAL

out of 42 out of

45

53

62

9

Key: 90%+ An excellent pitch 64-90% A good pitch 55-64% An average pitch 30-54% A below average pitch Less than 30 A poor pitch

Total Score

73 %

Pitch Number ID: Site ID:

Date

WTC4

01-May-13

Site Name: Pitch Type;

West Witney Sports Ground	
Football pitch	

Background information:

Number of games played on pitch each season

Number of games cancelled due to unfitness of pitch (excluding frozen pitches) % of games cancelled per season

55
_
5
9%

SCORE % of Tota

4

3

4 3

3

4

4

3

3

2

2

0

5

40 0

0 0

0

0 40 6%

5% 6%

5%

5%

6%

6%

5%

5%

3%

3%

0%

8%

0% 0%

0%

0%

65%

Assessment Criteria (please rank each of the following aspects for each pitch with an 'X' in the coloured box to the right of the chosen answer)

Element		Rating Guidance notes									
About the winter pitch/cricket field											
Grass cover - entire pitch / cricket field	>94%	85-94%		70-84%	K 60-69%		<60%		Where, 90%+ grass cover should be given 'Excellent'; less than 60% should be considered 'very poor'		
Length of grass	Excellent	Good	Χ	P	oor		Very Poor		The ideal length of grass will vary between sports		
Size of pitch / cricket field	Yes	- fully	X	No- but adeq	uate		No - not adequate		Does it meet the NGB standard? See pitch sizes tab for dimensions		
Adequate safety margins	Yes	- fully	X	No- but adeq	uate		No - not adequate		Does it meet the NGB standard? See pitch sizes tab for dimensions		
Slope of pitch / cricket outfield (gradient and cross fall)	Flat	Slight	X	Gentle	Moderat	е	Severe		Cricket wickets should be flat.		
Evenness of pitch / cricket field	Excellent	Good	X	Р	oor		Very Poor		Where field is comletely level = 'Excellent'		
Problem Areas: Evidence of Dog fouling	N	one	X	Yes -	Yes - some		Yes - lots		If no evidence, assume none. May wish to refer to user survey		
Problem Areas: Evidence of Glass/ stones/ litter	N	one	X	Yes -	some		Yes - lots		If no evidence, assume none. May wish to refer to user survey		
Problem Areas: Evidence of Unofficial use	N	one		Yes -	Yes - some		Yes - lots		eg informal, casual use, unbooked use, kids kickabout etc. If no evidence, assume none .May wish to refer to user survey		
Problem Areas: Evidence of Damage to surface	N	one		Yes	Yes - some		Yes - lots		eg. golf divots, car-parking on field etc. If no evidence, assume none.May wish to refer to user survey		
Training; Estimated number of hours per week in season	0	1 to 2 hr	s	2 to	2 to 4 hrs		4+	Х	Training which takes place on the pitch area		
Changing Accomodation											
Changing Accomodation		Yes		2	K 🛛	No			Is the pitch served by changing facilities		
About the equipment/ wicket											
Winter Sports Only- Goal Posts - quality	Exc	ellent	Good				Poor	Х			
Cricket Only - Is the wicket protected when not used		Yes				No		is the wicket protected when not in use - can be roped on or covered. Score only for Cricket, if not applicable do not score			
Line markings - quality	Exc	ellent		G	Good		Poor	X	e.g. Have they been painted recently, are lines straight and clear etc		
Training area		Yes					No	Х	eg nets/ goals/ grids off main body of pitch		

Scoring:

Pitch

Equipment

TOTAL

out of 40 out of

40

53

62

9

Key: 90%+ An excellent pitch 64-90% A good pitch 55-64% An average pitch 30-54% A below average pitch Less than 30 A poor pitch



65 %